

« FOR ALL KINDS OF THRESHOLDS, STEPS AND EDGES »




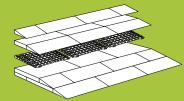
# WESTECH HEALTH CARE LTD.

JANUARY 2024



Remove the ramp, clean the area, put it back again and again ...





Improve everyday life









#### **QUICK RAMPS**



Ramps for tresholds made in one piece, very easy to install and to adjust




**Danish Design**QuickRamps are designed, pat.
pend. and produced at our factory
in Denmark.

Height



The small arrows indicate Quick lock placement. Read more in our brochure Quickramps.



Excellent QuickRamps can bear a weight of 2000 kg.

### **Product Information**

Depth

### Height


4 mm 16 mm 6 mm 18 mm 8 mm 20 mm 10 mm 24 mm 12 mm 28 mm

Width

#### Width

39.3 inches /100 cm standard.
Can be cut down in size below 39.3 inches/100 cm, to fit ordered requirements.





# OTHER PRODUCT AREAS







Solutions for bathrooms. Read more in our brochure Excellent shower.



Solutions for thresholds. Read more in our brochure Threshold ramps.



Solution for balconies and balcony accesses. Read more in our brochure Raising Balconies.





Side-Specific ramps with landings, rails and markings. Read more in our brochure Side-Specific ramps.





# **BATHROOM SOLUTIONS**

A wheelchair or commode chair can cause many problems. Even the lowest brim may make rolling difficult and require heavy lifting from the nursing staff. Excellent ramps and tiles provide better accessibility and can be fitted to any bathroom.

Solutions with Excellent ramps and tiles are fast and economic and do not require any conversion of the bathroom.








Example of a typical shower unit. A shower tray like this one will be filled up with tiles and if necessary fitted with a small ramp. Example of a typical shower unit. A shower tray like this one will be filled up with tiles and if necessary fitted with a small ramp.

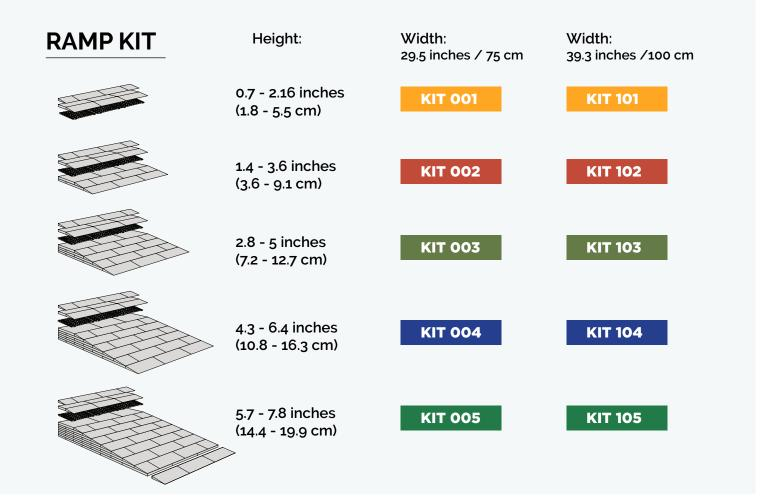
# THRESHOLD SOLUTIONS

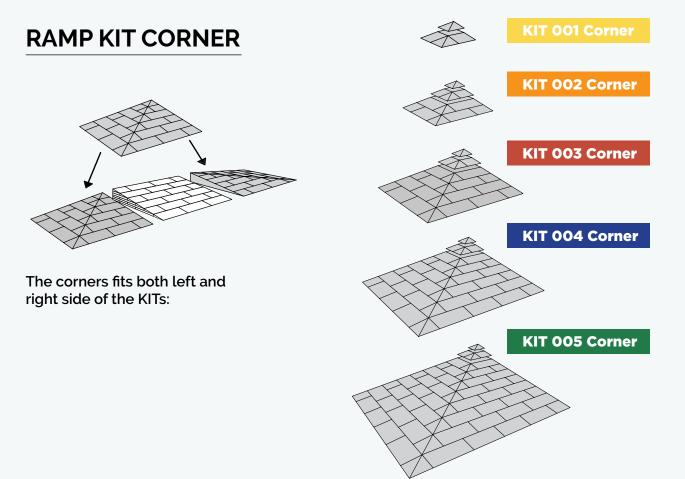
Access to the bathroom and the other rooms of a house is a necessity, and for this we offer a range of solutions. We can provide ramps not only in various heights and widths, with and without corner, but also in a number of different colours.











### **RAMP KIT PLATFORM**

Width:

Width:


29.5 inches/75 cm

39.3 inches / 100 cm



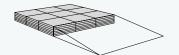
**KIT 001 PLATFORM** 

**KIT 101** 



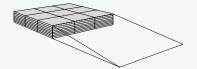
**KIT 002 PLATFORM** 

**KIT 102** 



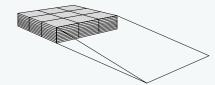
KIT 003 PLATFORM

**KIT 103** 




**KIT 004 PLATFORM** 

**KIT 104** 

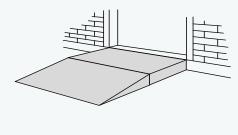


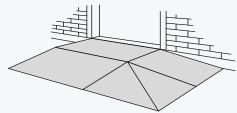
KIT 005 PLATFORM

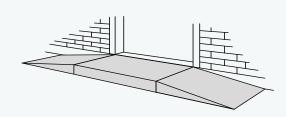
**KIT 105** 

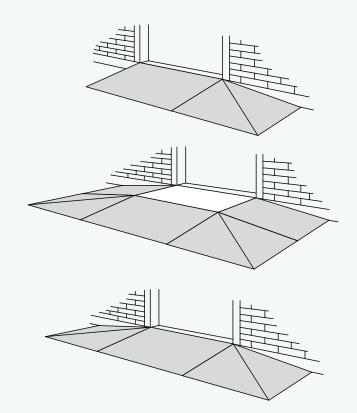


## **INSPIRATION**






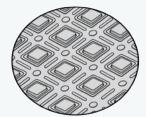




## **SURFACES**





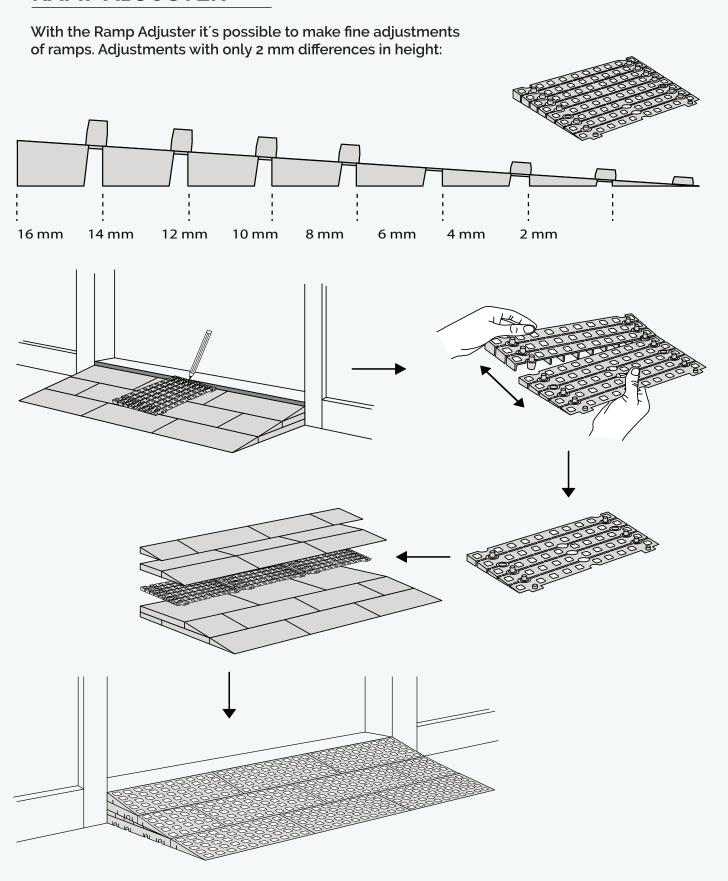


Surface	Use	Products available
SlipStop	Outdoor	KIT Platform Corner



Surface	Use	Products available
NO holes	Indoor	KIT Platform

## **RAMP ADJUSTER**





### **SPAREPART PACKAGES**







Bag of 10 R-Lock

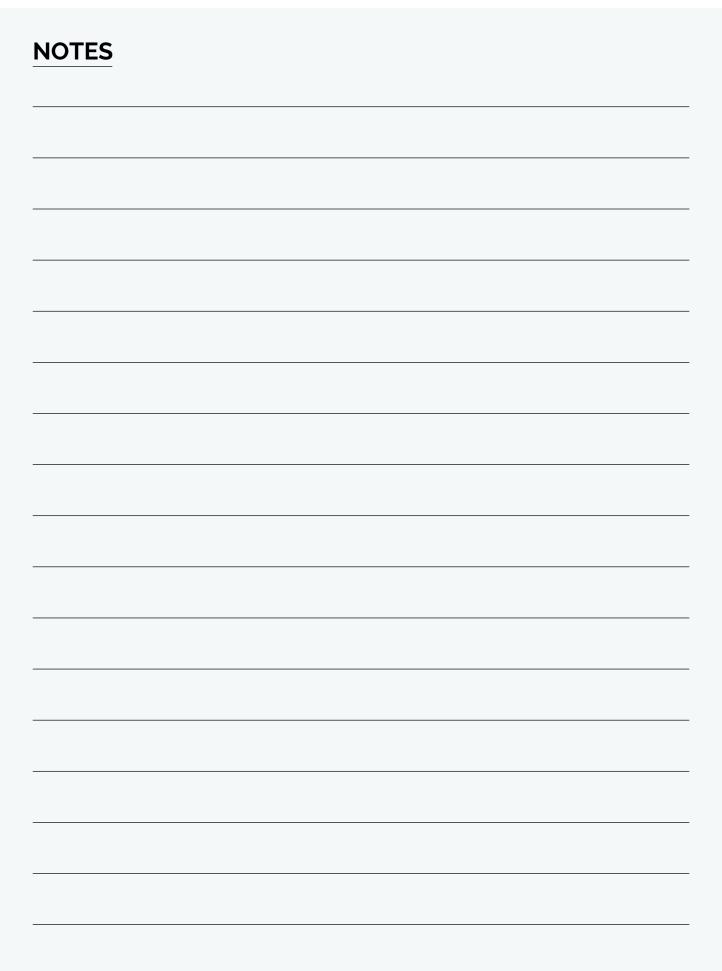





















Westech Health Care Ltd.

154 - 5255 McCall Way NE, Calgary, Alberta T2E 7J5

2-8400 Parkhill Drive, Milton, Ontario L9T5V7

www.westechhealth.com :: orders@westechhealth.com :: sales@westechhealth.com :: 1-844-323-0022

Visit www.ramp-kits.com for videos and information.





